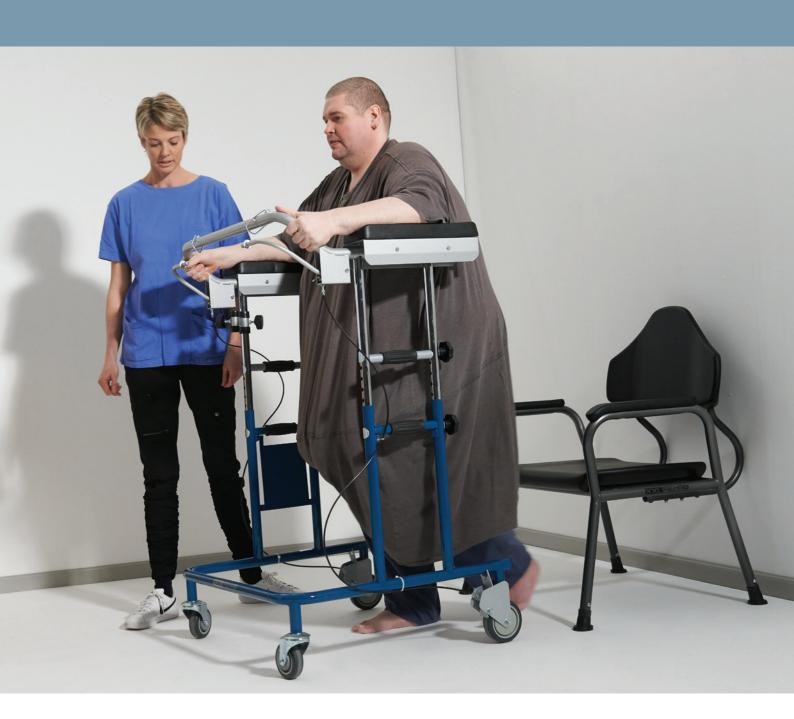
XXL-Rehab Bariatric rehabilitation Mobility

Positioning solutions for bariatric patients all hours of the day







XXL-Rehab Stand Tall

Strongly engineered and functionally designed exclusively for bariatric users!

The XXL-Rehab Stand Tall is a multi-functional aid; It can be used for walking, mobilising from seated to standing, it is safe to use, gives independence and has an IV option.

The XXL-Rehab Stand Tall has 2 built-in handgrips on the side which allow the user to stand up in small steps from the bed or chair being in full control of the situation. This minimises the risk of falling and therefore also minimises the risk of injury to caregiver or patient himself. Once upright the user can walk around.

The underarm-padding is adjustable in width and angle giving optimal support to the user. This function is supported in full length of the bar.

In addition, it has many handgrip-combinations and easy adjustment, everything to make the XXL-Rehab Stand Tall easy to maneuver.

The brakes are mounted onto the bar, useful in stops of course, but also in speed control and turning: the XXL-Rehab Stand Tall is a safe zone. The brakes can be locked, i.e. when getting up/sitting down.

Using 32 mm tubing ensures an almost forever lasting frame, but also gives a much more simple look and it can be cleaned in few seconds.

IV holder and holder for urine-bag are optional.

The XXL-Rehab Stand Tall is mainly designed for use in nursing homes and in hospitals.

MAX 325 kg



Product video Scan the code and see the product in use




XXL-Rehab Stand Tall

XXL-Rehab Stand Tall	
Maximum weight capacity is	325 kg
Total length	76 cm
Total width	80-92 cm
Internal width between armrests	59-69 cm
Adjustable height (3 cm interval)	100-130 cm
Weight	20 kg
Massive wheels	Yes
Frame	Powder-lacquered chromium molybdenum steel
Hand-grips	PU foam
Underarm-padding	PU foam
Front wheel	100 mm
Rear wheel	125 mm
ISO - classification	ISO 12 06 12 - 06

Model	Width cm	Length cm	Order No
XXL-Rehab Stand Tall	80-92	76	0180-076-000
Accessories			
IV holder for XXL-Rehab Stand Tall	100	27	0180-999-008

Ideal use for...

- Bariatric users.
- Hospitals or nursing homes.





XXL-Rehab Rollator King

Strongly engineered and functionally designed exclusively for bariatric users!

With a weight capacity of 325 kg the XXL-Rehab Rollator King is one of the strongest walkers.

It is both functional and has a light and discrete design. It fits through doorways and folds easily for transport and storage in cars

It includes a large seat, extra strong tubes and 8" massive tires that provide extra security, stability and comfort.

The XXL-Rehab Rollator King has a large support surface. When the user sits down heavily, the back arch prevents that the weight is placed too far - beyond the support surface. In this way, the risk of accidents is prevented significantly.

The critical point for rollators for bariatric users are the brakes. The XXL-Rehab Rollator King has "feather touch" hand brakes that provide superior control and ensure the walker is easy to maneuver and to hold the weight.

The rollator comes with a basket and the handles are fitted with reflectors.

- -Extremely strong and stable lightweighter
- Easy to fold and maneuver

MAX 325 kg



XXL-Rehab Rollator King


Specifications

XXL-Rehab Rollator King	
Maximum weight capacity is	325 kg
Total length	85 cm
Total width	71 cm
Width between handles	61 cm
Height adjustable	77.5-99 cm (2.5 cm interval)
Seat width	51 cm
Seat depth	35.5 cm
Seat opening	58 cm
Seat height	50 cm
Weight	15.7 kg
Weight capacity in basket	5 kg
Resting chair	Yes
Foldable	Yes
Massive wheels	Yes
Wheels	8" massive
Frame	Powder-lacquered aluminum
Seat/backrest	Polyurethane
ISO - classification	ISO 12 06 06 - 11

Ideal use for...

- Bariatric users.

Model	Varenummer
XXL-Rehab Rollator King including basket	0172-050-000





XXL-Rehab Rollator Support

Strongly engineered and functionally designed exclusively for bariatric users!

With a weight capacity of 200 kg the XXL-Rehab Rollator Support is one of the strongest walkers.

It is both functional and has a light and discrete design. It fits through doorways and folds easily for transport.

It includes a large seat, extra strong tubes and 8" massive tires that provide extra security, stability and comfort.

The XXL-Rehab Rollator Support has a large support surface. When the user sits down heavily, the back arch prevents that the weight is placed too far - beyond the support surface. In this way, the risk of accidents is prevented significantly.

The critical point for rollators for bariatric users are the brakes. The XXL-Rehab Rollator Support has "feather touch" hand brakes that provide superior control and ensure the walker is easy to maneuver and to hold the weight.

The rollator comes with a basket and the handles are fitted with reflectors

- Extremely strong and stable lightweighter
- Easy to fold and maneuver
- "Feather touch" hand brakes

MAX 200 kg



XXL-Rehab Rollator Support

Specifications

XXL-Rehab Rollator Support	
Maximum weight capacity is	200 kg
Total length	85 cm
Total width	71 cm
Width between handles	61 cm
Height adjustable	100-130 cm (2.5 cm interval)
Seat width	51 cm
Seat depth	35.5 cm
Seat opening	58 cm
Seat height	50 cm
Weight	17 kg
Weight capacity in basket	5 kg
Resting chair	Yes
Foldable	Yes
Massive wheels	Yes
Wheels	8" massive
Frame	Powder-lacquered aluminum
Seat/backrest	Polyurethane
ISO - classification	ISO 12 06 06 - 11

Ideal use for...

- Bariatric users.

Model	Varenummer
XXL-Rehab Rollator Support including basket	0173-050-000



XXL-Rehab Bariatric Walking Frame

Strongly engineered and functionally designed exclusively for bariatric users!

Especially after falling incidences, fractures etc one of the key factors of getting bariatric users mobilised is to provide them with a walking aid they trust.

The XXL-Rehab Bariatric Walking Frame is foldable and available in 2 widths, with ferrules or with 2 massive wheels in front. With 2 wheels in front the walking frame is easy to maneuver and roll across the floor. The 2 rear legs ensure that walking frame does not suddenly roll away if the user for example loses balance.

The walking frame is lightweight but solid and offers a high degree of stability. It has padded handles and the height can easily be adjusted from 76-101 cm without tools. The XXL-Rehab Bariatric Walking Frame is specially designed for users up to 270 kg.

Folds easily for transport and storage.

MAX 270 kg

- Maximum weight capacity up to 270 kg



XXL-Rehab Bariatric Walking Frame

Specifications

XXL-Rehab Bariatric Walking Frame		
Maximum weight capacity is	270 kg	
Total length	50 cm	
Total width	74 / 84 cm	
Inside width	54 / 64 cm	
Adjustable height in 2.5 cm interval	76-101 cm	
Weight	3 kg	
Foldable	Yes	
Frame	Powder coated light metal	
Grip	PU foam	
Wheels	Massive	
ISO - classification	ISO 12 06 03 - 06	

Ideal use for...

- Bariatric users.

Model	Width cm	Length cm	Order No
XXL-Rehab Bariatric Walking Frame without wheels	74	50	0130-071-000
XXL-Rehab Bariatric Walking Frame without wheels	84	50	0130-081-000
XXL-Rehab Bariatric Walking Frame with wheels	74	50	0130-074-000
XXL-Rehab Bariatric Walking Frame with wheels	84	50	0130-084-000



XXL-Rehab Bariatric Walking Frame folded



XXL-Rehab Canes

Strongly engineered and functionally designed exclusively for bariatric users!

XXL-Rehab Walking cane Extra reinforced cane. Exclusively designed for bariatric users weighing up to 270 kg.

The curved neck places the users weight directly over the shaft for stability and safety. The cane has a vinyl handle and double push-button for adjustment of height.

XXL-Rehab 4-Point cane Extra reinforced cane. Exclusively designed for bariatric users.

The cane has an adjustable handle and large double push-buttons for adjustment of height.

The 4-point base increases the stability.

XXL-Rehab Crutch Exclusively designed for bariatric users weighing up to 325 kg.

New carbon design.



Specifications

XXL-Rehab Walking cane		
Maximum weight ca- pacity is	270 kg	
Height adjustable	71-93 cm	
Weight	0.9 kg	
Material	Anodized steel	
Grip	Vinyl	
ISO - classification	ISO 12 03 03 - 05	

XXL-Rehab 4-Point cane		
Maximum weight capacity is	270 kg	
Height adjustable	71-93 cm	
Weight	1.5 kg	
Base measurement	15 x 22 cm	
Reflex	Yes	
Material	Anodized steel	
Grip	Vinyl	
ISO - classification	ISO 12 03 16 - 03	

Model	Order No
XXL-Rehab Walking cane	0200-000-000
XXL-Rehab 4-Point cane	0201-000-000
XXL-Rehab Crutch with universal grip	0205-000-000
XXL-Rehab Crutch with anatomical grip right	0205-000-000R
XXL-Rehab Crutch with anatomical grip left	0205-000-000L

XXL-Rehab Crutch	
Maximum weight capacity is	325 kg
Height adjustable	68-110 cm
Weight	1.5 kg
Underarm support	15 cm
Grip	14 cm
Anatomical grip	Yes
Reflex	Yes
Material	Anodized steel
Grip	PU/Vinyl
ISO - classification	ISO 12 03 06 - 04

Ideal use for...
- Bariatric users.



XXL-Rehab Crutch with anatomical grip

Conten

2-3 XXL-Rehab Stand Tall

4-5 XXI -Rehab Rollator Kinc

6-7 XXL-Rehab Rollator Support

8-9 XXL-Rehab Bariatric walking frame

10-11 XXI -Rehab Canes



COBI REHAB

Fuglebækvej 1D DK-2770 Kastrup Denmark Tel. +45 7025 2522

www.cobirehab.com